5 **CFA**

Introduction

The implementation of the Fire & Emergency Management (F&EM) Training Strategy responds to the Jones Implementation Action Plan initiative 6.1.

The Strategy identifies six strategic outcomes to be achieved via implementation of activities within the key strategic themes. The dashboard presents CFA's performance against key performance indicators (KPIs) identified for the six strategic outcomes.

Data source and baselines

To identify baseline measures, priorities have been derived from the Chief Officer's Capability Statement and in consultation with key F&EM and Operational Training & Volunteerism (OT&V) stakeholders.

Quantitative information has been sourced from CFA systems, such as TRAIN and RMS. Member perception data has been sourced from a major survey conducted over June and July 2015 (the *CFA F&EM Training Strategy Survey 2015*). The graphs on the right present the response rates of the survey.

Assumptions and caveats

- Limited data is available for training activities conducted at a local level (ie, informal, ad hoc, or additional training sessions conducted by individual brigades)
- All care has been taken to ensure that the KPIs and data presented are specifically training-related

Key messages

Overall performance has improved

- 1. Overall, there is an improvement to the baseline from FY13-14. Of the nine 'starred' performance measures that had a negative response of over 30%, five of those have improved such that the negative response is now under 30%. These performance measures related to increased support for staff training needs, supporting volunteers for turn out to incidents within a reasonable time, leadership straining, and access to mobile props.
- 2. However, there were also new three performance measures that now exceed the 30% target; thus a net improvement from nine 'starred' KPIs to seven. These new measures all related to access to training.

Access to training a common concern for members

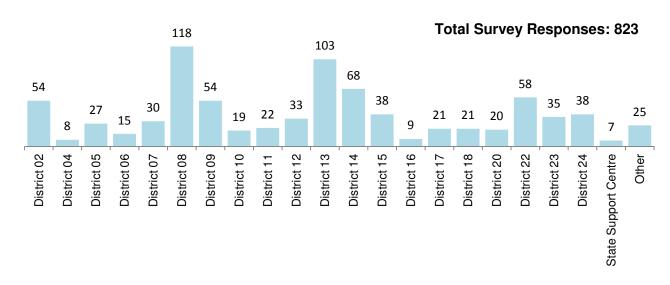
- 3. When we investigate the issue on access in further detail, we can see several themes emerge:
 - Increased access to online resources and materials has been well received, and has also contributed to an improvement in the ability of F&EM to drive planning of training goals, however members also flagged that achievement of those goals can be hampered by the lack of capacity amongst training providers.
 - The closure of Fiskville has contributed to lower member satisfaction in terms of training accessibility. In addition, some training courses are seen as too long, or are located too far away.
 - The lack of access has also resulted in an increased call for the development of more online training modules, in particular to decrease the duration of face-to-face training courses. Members have welcomed the improved access to online materials via Brigades Online (in particular training manuals).
 - Mobile training props have also been looked upon favourably, with calls for additional access.
 - Confidence in the quality of CFA training materials have slightly improved from 2014, in part driven by increased
 access to online materials.

In summary: These messages paints a broader picture in that improving access to training needs to be a multi-prong strategy, focusing on improving the capacity of CFA to conduct training, developing more online training modules, and increasing access to mobile props.

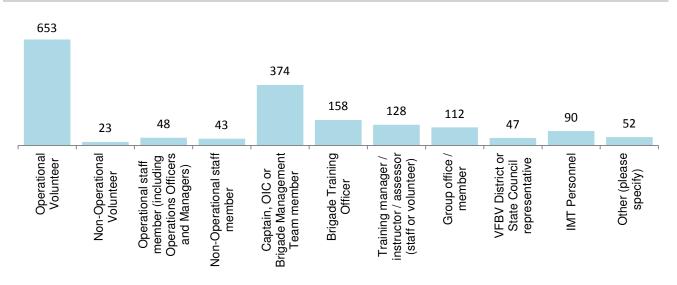
On the topics of Chief Officer's training priorities, peer agency feedback, and RPL / RCC processes

- 4. Slightly more than 50% of members were aware of the Chief Officer's training priorities for FY15-16. Of that proportion however, half of them were not sure where they could access those training priorities.
- 5. From a peer agency perspective, survey results showed a largely positive response to CFA as a valued contributor in Victoria, however some improvements can be made in the form of earlier consultation with stakeholders, improved consistency between regions, and better utilisation of virtual tours as a resource.
- 6. Recognition of Prior Learning / Current Competencies (RPL / RCC) is still regarded as long and complicated processes to follow, with members feeling discouraged from undertaking those programs.

Responses per District

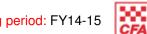


Response rate by roles



Key Training Initiatives for 2014-15

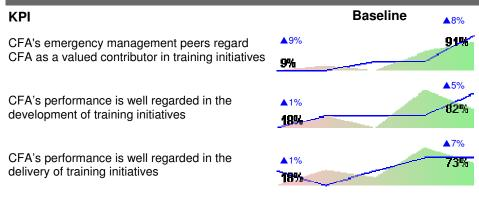
Initiatives delivered and completed	Initiatives commenced, in progress
BOSP Reports (online) *	RPL Process
Operational Skills Map (online) *	Recruit and Bushfire Training Programs
Operational Training Guide (online) *	Structural Firefighter Training Program
Trainer and Assessor Poster *	
Mobile Props Rollout	
WebTrain upgrades	
Establishment of Sunraysia VEMTC	
Upgrades of regional Training Campuses	
* delivered to Brigade level	



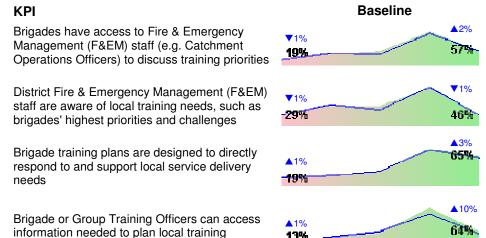




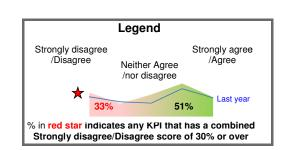
B) CFA is a valued contributor in Victoria's broader emergency service training initiatives



C) Fire and Emergency Management staff drive the planning and achievement of training goals in partnership with brigades and groups



13%



D) Brigade members have appropriate access to a range of training services, and are supported to plan and deliver their training

Baseline

37.7%

FY12-13 FY13-14 FY14-15

FY12-13 FY13-14 FY14-15

FY14-15: 11,589 members trained

FY12-13 FY13-14

45.6%

44%

53%

▲2%

49%

▼1%

59%

29%

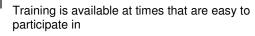
11783

FY14-15

43.1%

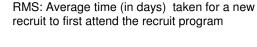
11725

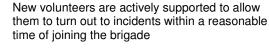


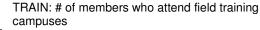


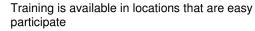
at volunteer friendly times

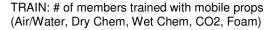
KPI

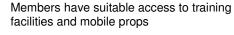


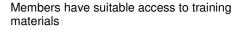


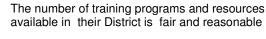






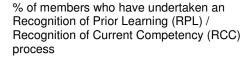


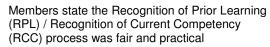




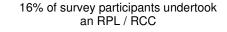
Access RPL/RCC process

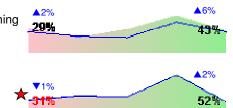
21%



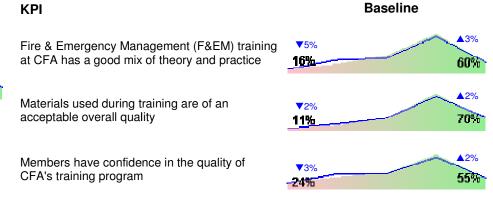


Members skills and experiences are being recognised and utilised within CFA

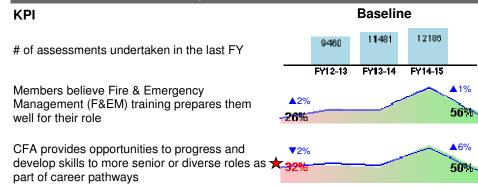




E) There is confidence in the consistency and quality of CFA training across the



F) Brigade members have the knowledge and skills to undertake their roles safely and with confidence



Leadership programs for volunteers and brigade leaders



