Local government housing data dashboard

City of Latrobe

Homes Victoria has created this document for internal use by local government only. The purpose of this document is to inform planning of social and affordable housing and is not for external distribution.





Overview of Housing



Current Social Housing

There are **2,152** social housing dwellings which is about **6.0%** of total dwellings.

Rental Affordability

41.5% of new lettings in the year to **June-2023** were affordable to low income households.

Rental Availability

In the year to June-2023, the number of new private rental lettings fell by -8, or -1.8%.

Specialist Homelessness Services

2,818 people received specialist homelessness services in 2022-23.

Overview of Housing



Current Social Housing

LGA	PIN#	SH %
Latrobe	2,152	6.0%
Total	2,152	6.0%

Rental Affordability

LGA	%
Latrobe	46.6%
Total	46.6%

Rental Availability

LGA	Display Ranged
Latrobe	fell by -8, or -1.8%.

Specialist Homelessness Services

LGA	Client count	FY
Latrobe	2,818	2022-23
Total	2,818	

There are **2,152** social housing dwellings which is about **6.0%** of total dwellings.

LgaName	Community Housing Agencies operating in LGA
LATROBE	Aboriginal Housing Victoria
LATROBE	Common Equity Housing Limited
LATROBE	Community Housing (Vic)
LATROBE	Eastcoast Housing
LATROBE	Haven; Home, Safe
LATROBE	Uniting Housing (Victoria)

Social Housing

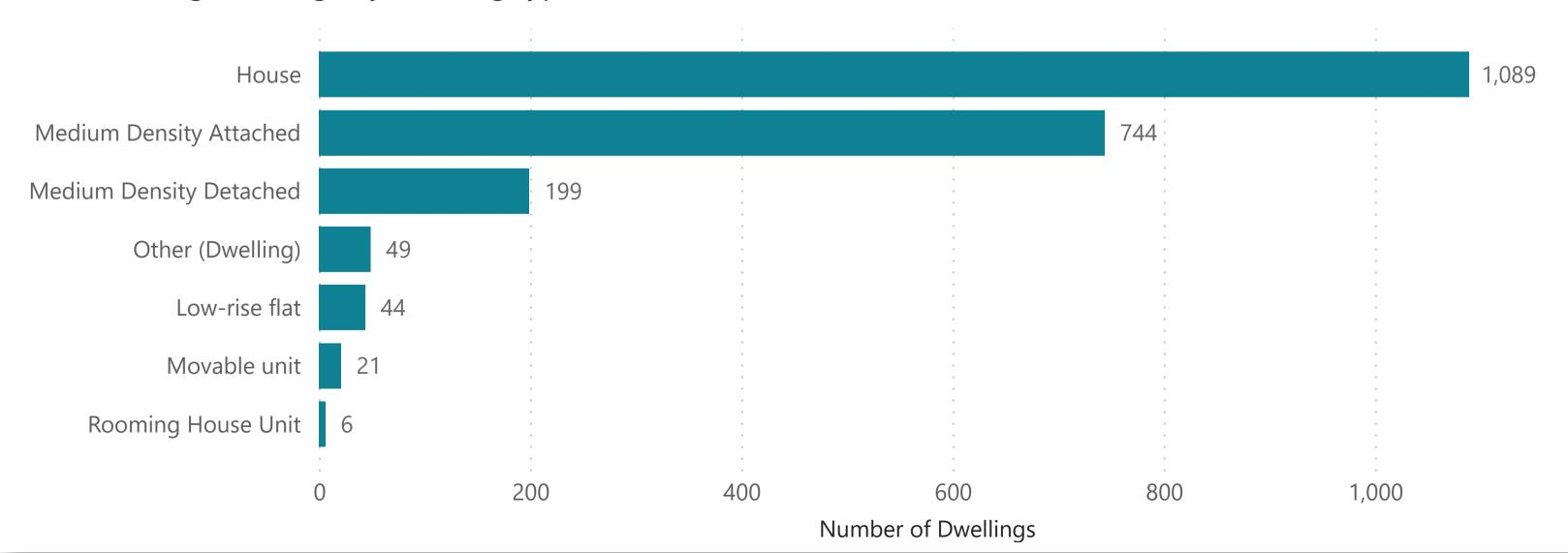


C • 11 •	1 11 1		1 2022
Social holising	dividilinas h	v halisina	program, June 2023
Social Housing	avveillings b	y Housing	program, June 2023
	<i>J</i> .		1 <i>3</i> ,

Housing Program	Number of Dwellings
Crisis Supported Housing	19
Indigenous Community Housing	76
Long Term Community Housing	300
Public Housing	1,691
Transitional Housing Management	66
Total	2,152



Social housing dwellings by dwelling type, June 2023

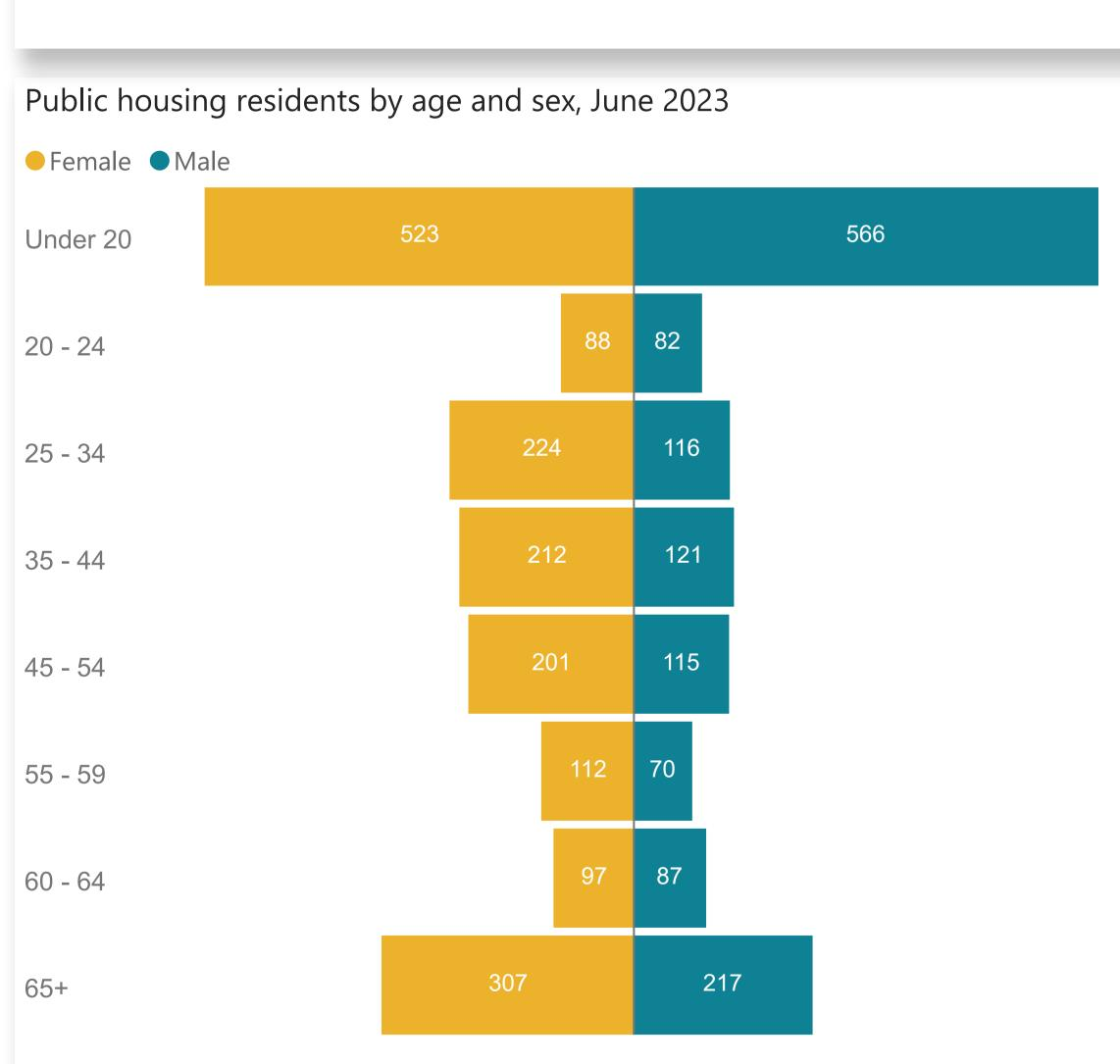


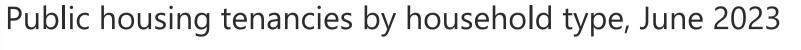
Housing data as at: 30/06/2023

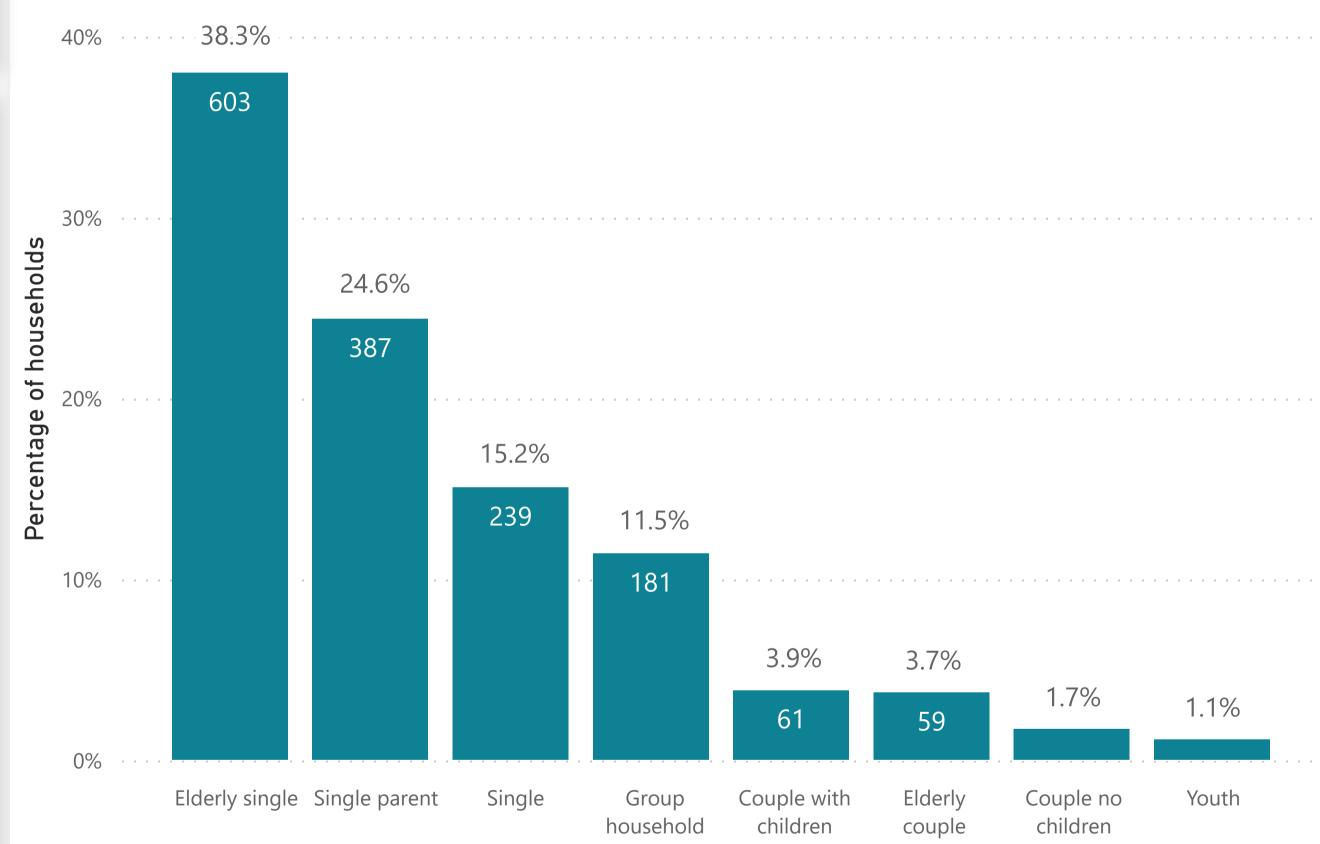
Public Housing Residents











Data refers to residents of public housing dwellings managed by Homes Victoria. Homes Victoria is working with community housing providers to include social housing data as well as public housing data.

Age group and sex data refers to individual residents of public housing. Data on indeterminate and intersex residents is not reported, and values less than 5 have been suppressed.

Housing data as at: 30/06/2023

Social housing preferences



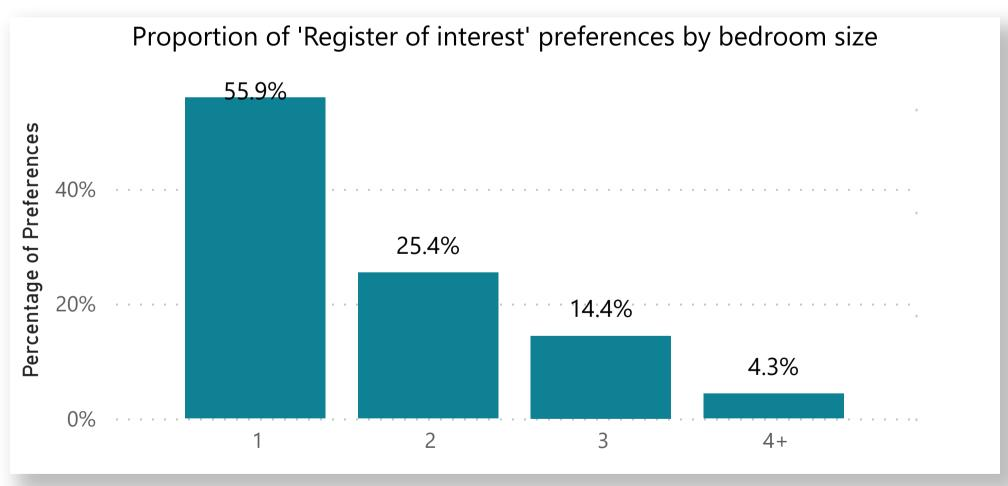
'Priority access' preferences on Victorian Housing Register, by broadband area, June 2023

LGA	1 Bedroom(s)	2 Bedroom(s)	3 Bedroom(s)	4+ Bedroom(s)	Total ▼
□ LATROBE					
Traralgon	694	188	134	47	1,063
Morwell	572	173	104	37	886
Moe District	522	143	90	33	788
Churchill	203	73	63	21	360
Boolarra	2	4	2		8

Proportion of 'Priority access' preferences by bedroom size 64.5% 12.8%

'Register of interest' preferences on Victorian Housing Register, by broadband area, June 2023

LGA	1 Bedroom(s)	2 Bedroom(s)	3 Bedroom(s)	4+ Bedroom(s)	Total
□ LATROBE					
Traralgon	447	204	105	39	795
Morwell	422	187	100	38	747
Moe District	381	162	95	19	657
Churchill	148	80	54	13	295
Boolarra	5	3	6		14



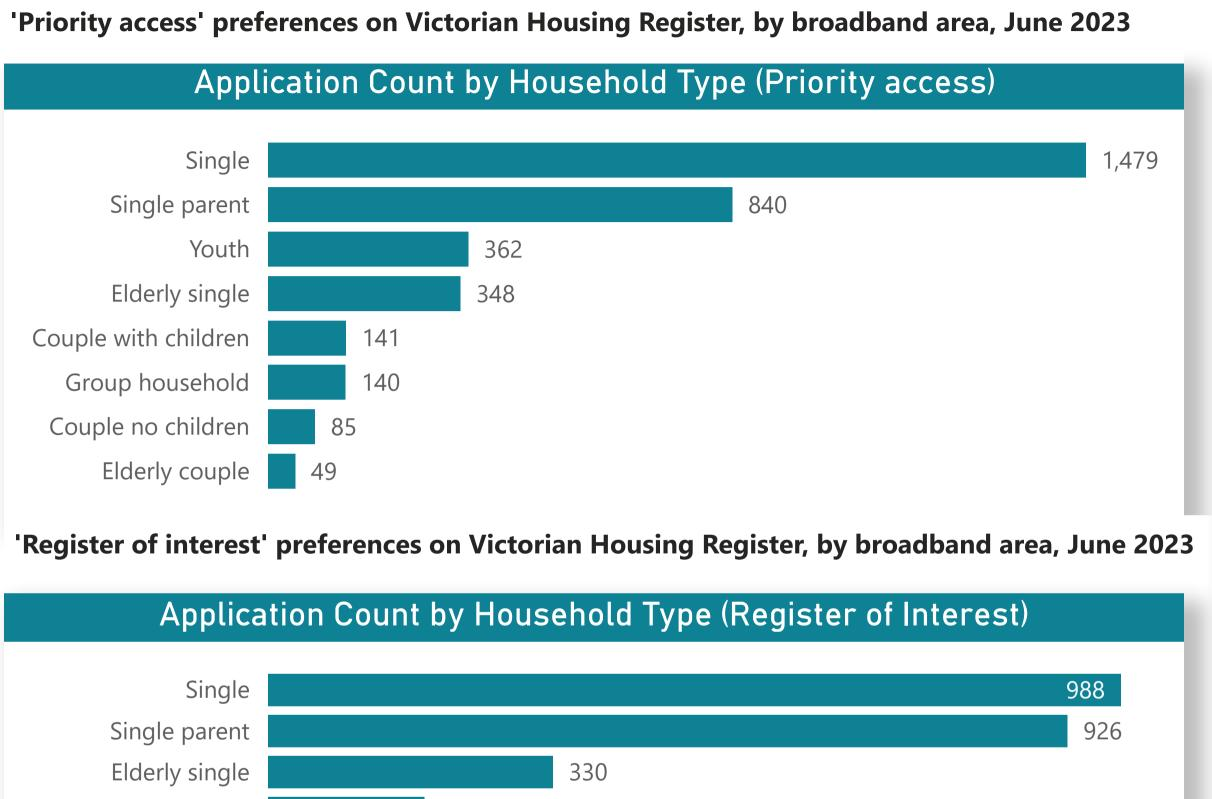
Applicants can choose up to 5 broadband locations (location preferences) on a housing application. This means that applications can be represented multiple times with a single local government area, and also across multiple local government areas. Broadband areas do not align with local government boundaries. This data table therefore includes every preference for every VHR approved application. Across Victoria, the average applicant identifies around 4 preferences per application.

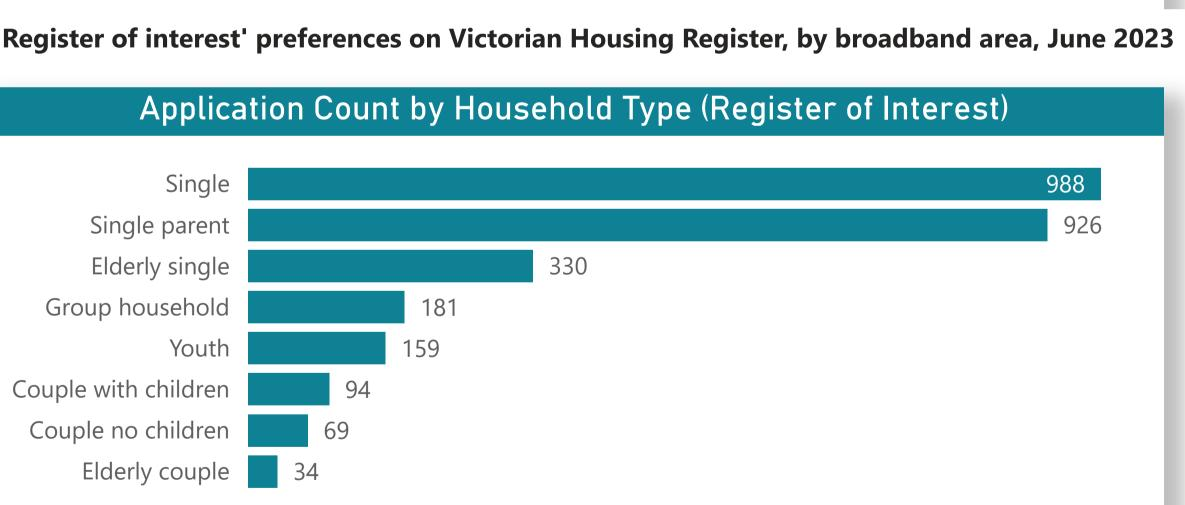
Applicants are designated as 'priority access' if they are homeless and receiving support; are escaping or have escaped family violence; with a disability or significant support needs, or with special housing needs. All other eligible applicants for social housing are placed on the Register of Interest.

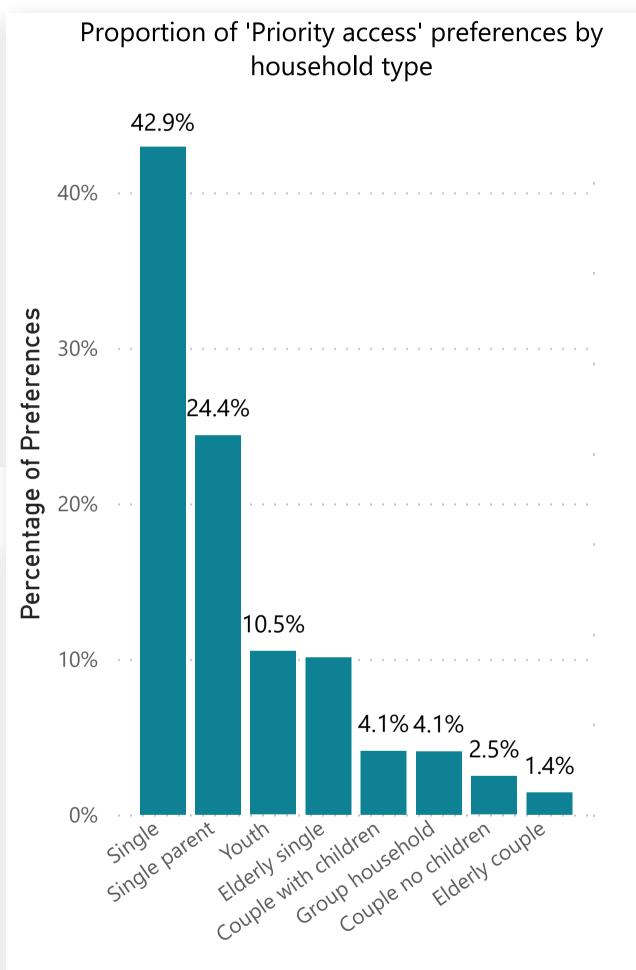
Housing data as at: 30/06/2023

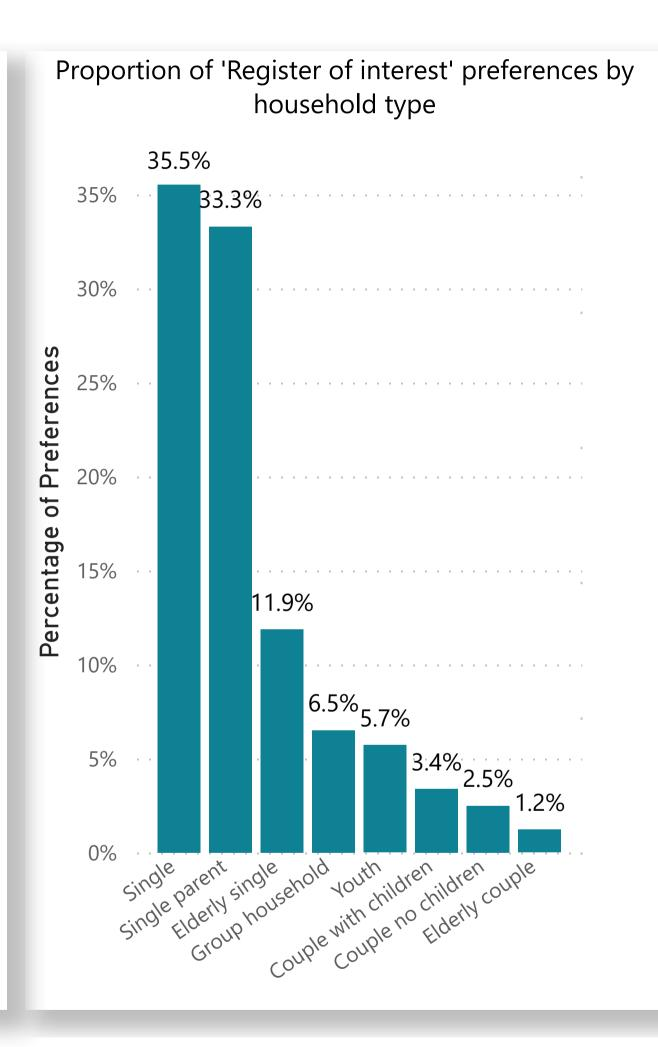
Social housing preferences











Applicants can choose up to 5 broadband locations (location preferences) on a housing application. This means that applications can be represented multiple times with a single local government area, and also across multiple local government areas. Broadband areas do not align with local government boundaries. This data table therefore includes every preference for every VHR approved application. Across Victoria, the average applicant identifies around 4 preferences per application.

Applicants are designated as 'priority access' if they are homeless and receiving support; are escaping or have escaped family violence; with a disability or significant support needs, or with special housing needs. All other eligible applicants for social housing are placed on the Register of Interest.

Social housing preferences

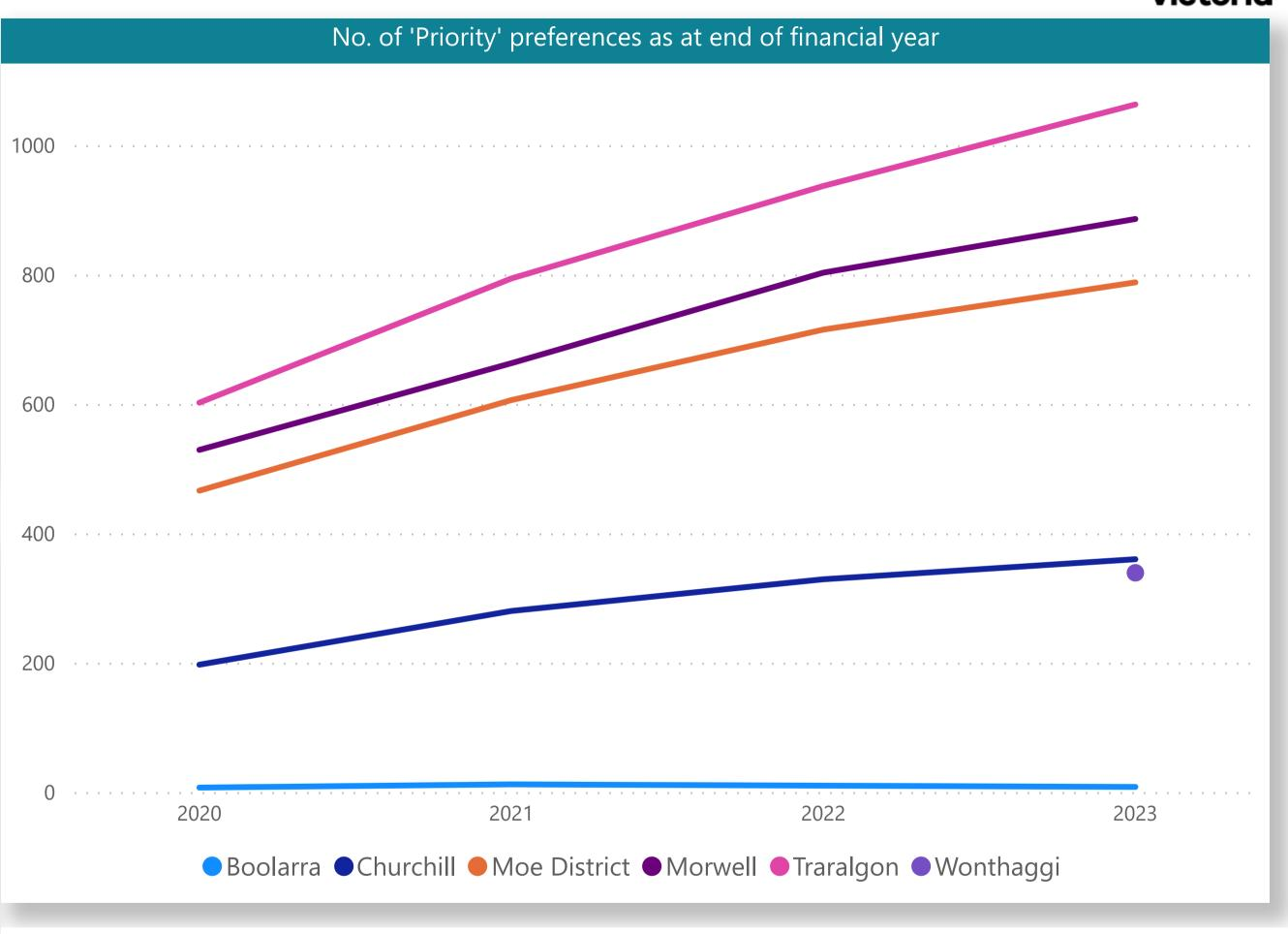


'Priority access' preferences on Victorian Housing Register as at end of financial year

LGA	2020	2021	2022	2023
□ LATROBE				
Boolarra	7	12	10	8
Churchill	197	280	329	360
Moe District	466	606	715	788
Morwell	529	663	803	886
Traralgon	602	794	937	1063

'Register of interest' preferences on Victorian Housing Register as at end of financial year

LGA	2020	2021	2022	2023
□ LATROBE				
Boolarra	8	7	9	14
Churchill	231	235	247	295
Moe District	528	553	575	657
Morwell	609	643	652	747
Traralgon	647	680	686	795



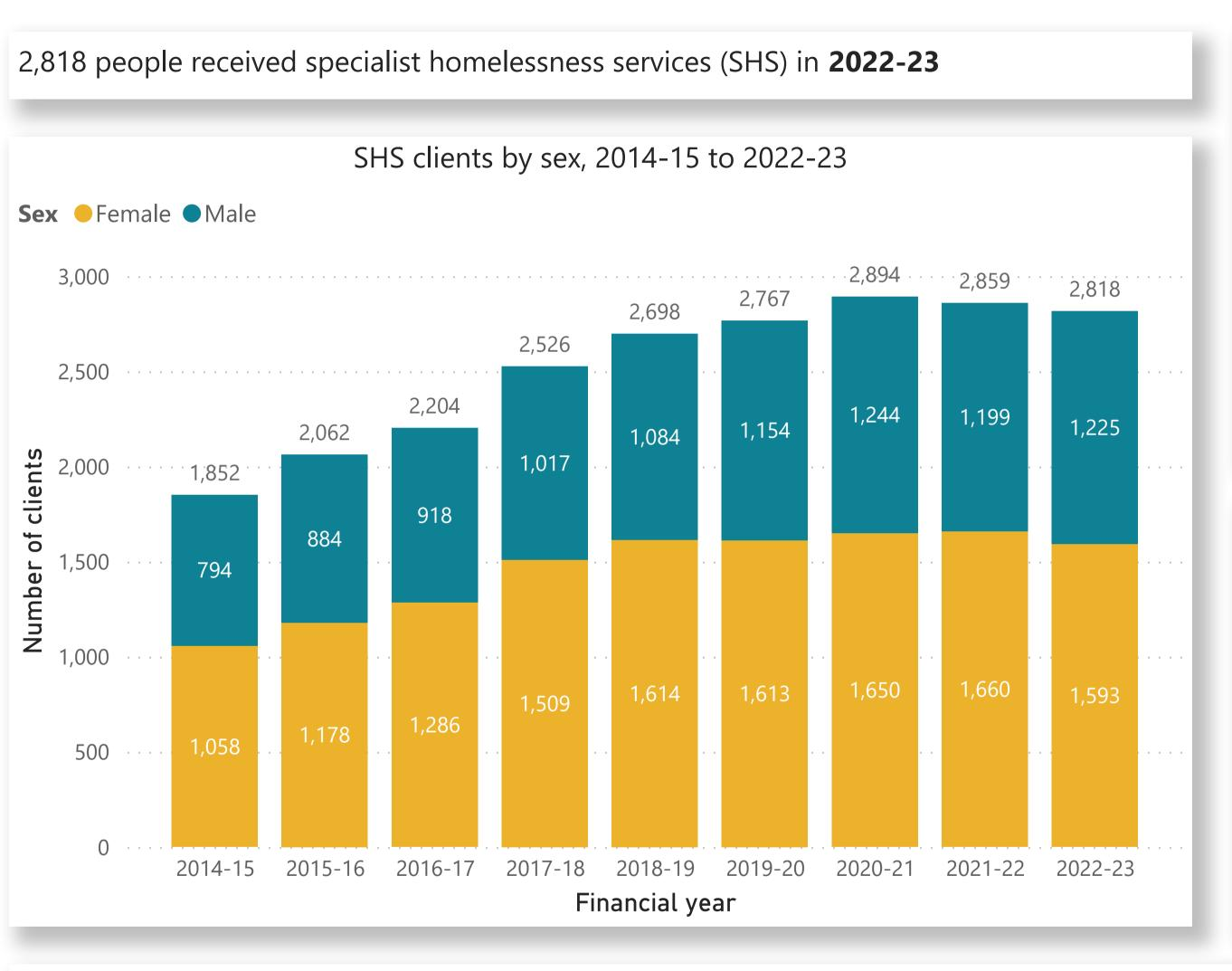
VHR data prior to 2020 is not comparable due to changes in the design of the waiting list system.

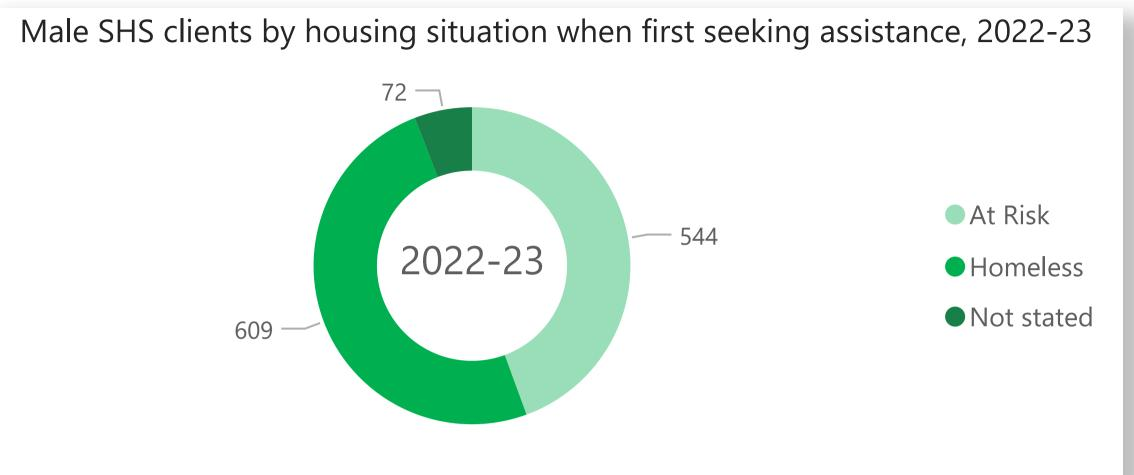
Applicants can choose up to 5 broadband locations (location preferences) on a housing application. This means that applications can be represented multiple times with a single local government area, and also across multiple local government areas. Broadband areas do not align with local government boundaries. This data table therefore includes every preference for every VHR approved application. Across Victoria, the average applicant identifies around 4 preferences per application.

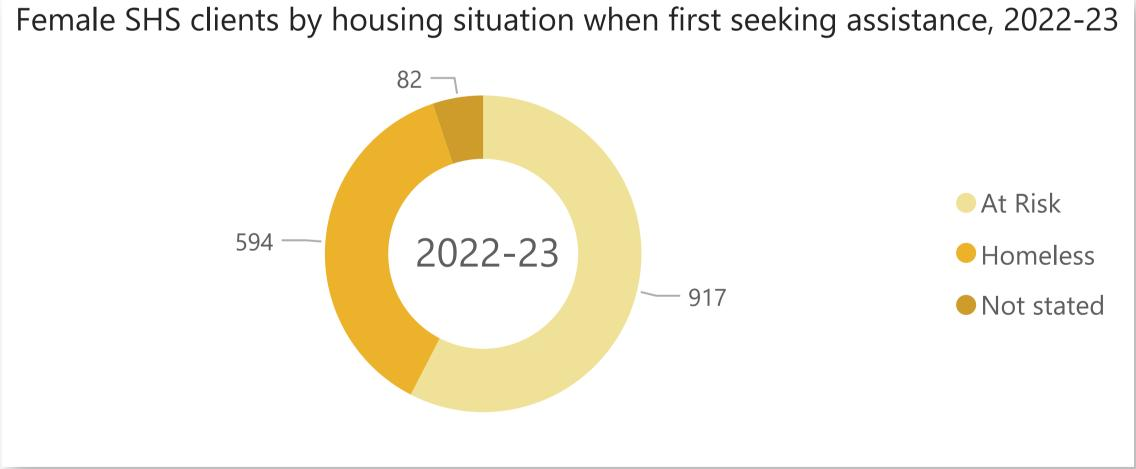
Applicants are designated as 'priority access' if they are homeless and receiving support; are escaping or have escaped family violence; with a disability or significant support needs, or with special housing needs. All other eligible applicants for social housing are placed on the Register of Interest.

Clients of Specialist Homelessness Services







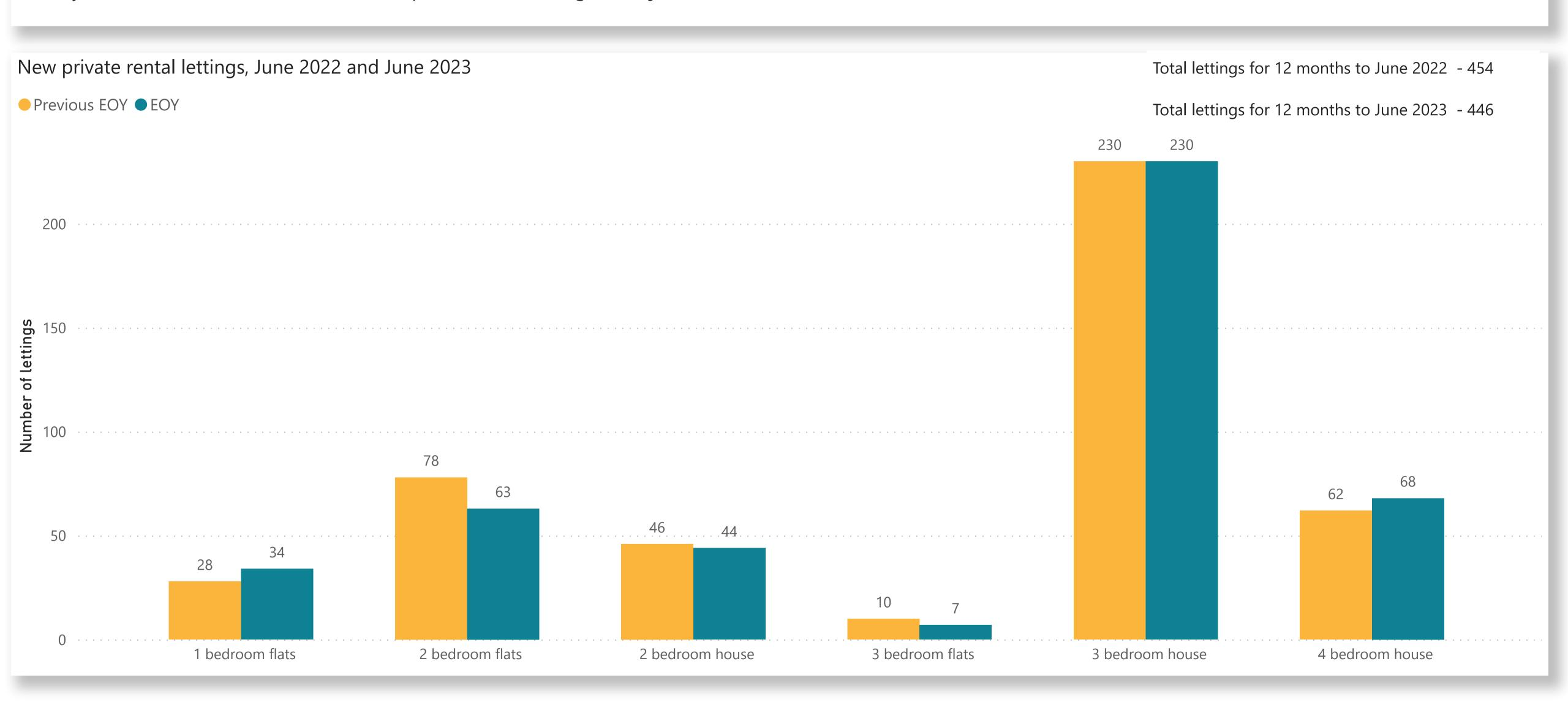


Specialist Homelessness Services (SHS) agencies receive government funding to deliver SHS services to clients. A client is any person who receives a direct service from SHS agencies - they may be homeless or at risk of homelessness. The AIHW receives and aggregates data from around 1,600 specialist homelessness services agencies across Australia on a monthly basis.

Private rental availability



In the year to June 2023, the number of new private rental lettings fell by -8, or -1.8%.



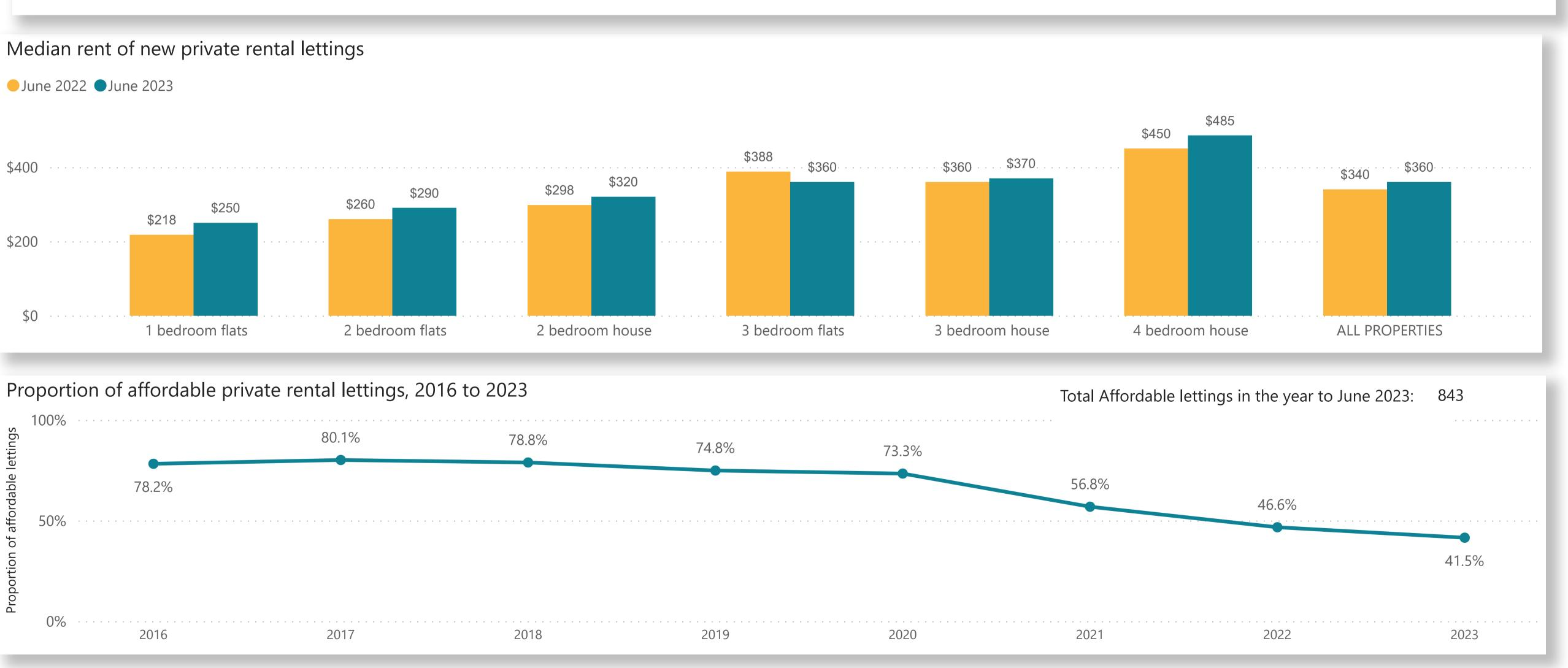
Source: DFFH website (DHHS hosted) (https://www.dhhs.vic.gov.au/publications/rental-report)

Note: Total lettings may include additional dwelling types that are not represented here, such as 5 bedrooms houses.

Private rental affordability



In the year to June 2023 quarter, 843 private rental lettings were affordable to lower income households, which account for 41.5 % of total private lettings.



Note: The assessment of affordable supply is based on the number of suitably-sized properties that are no more than 30 per cent of gross income for low-income households. Lower income households are defined as those receiving Centrelink incomes.

Source: DFFH website (DHHS hosted) (https://www.dhhs.vic.gov.au/publications/rental-report)